





### DANUBE COMMISSION

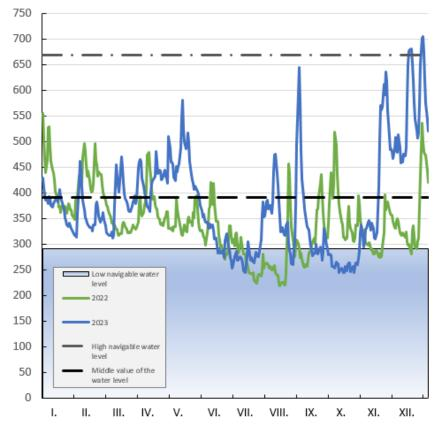
## Market observation for Danube navigation 2023 - 12 months report - figures

**Pjotr Suvorov Chief Engineer of the Danube Commission** Budapest, 10-11th of April 2024, WG-TECH

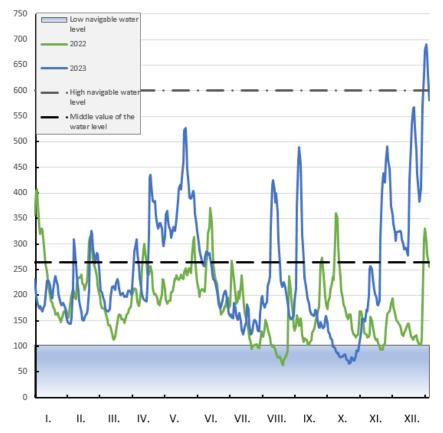




#### The daily water levels of the river Danube in 2023 measured at Pfelling, Germany (2306 km) (Q1+Q2+Q3+Q4, cms)

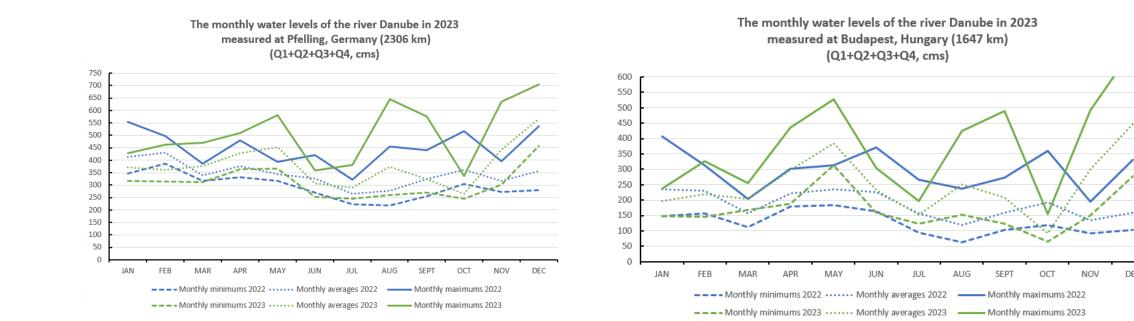


#### The daily water levels of the river Danube in 2023 measured at Budapest, Hungary (1647 km) (Q1+Q2+Q3+Q4, cms)









DEC



#### Mohács the monthly numbers of passages of passanger cabin ships the monthly numbers of passages of passanger cabin ships 450 350 100 288 278 272 254 232 80 250 191 60 150 40 21 17 16 20 50 2 0 0 50 20 17 18 19 150 40 122 60 250 250 256 80 261 271 284 292 XII. Ш. Ш. IV. V. VI. VII. VIII. IX. Х. XI. 350 V. VII. VIII. П. 111. IV. VI. IX. Х. XI. XII. I. Upstream 2023 Downstream 2023 — Upstream 2022 Downstream 2022 Upstream 2023 Downstream 2023 — Upstream 2022 ---- Downstream 2022 ---- Downstream 2021 ----- Upstream 2020 ----- Downstream 2020 Upstream 2021

# Gabčíkovo -

4

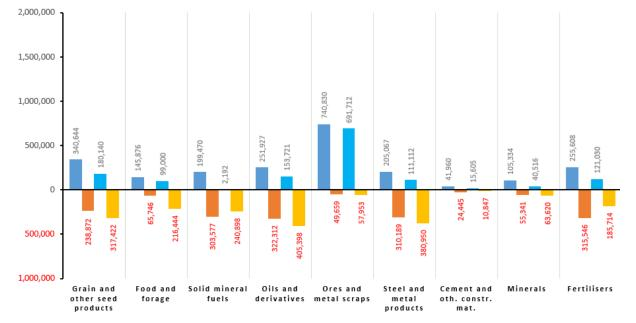


1,000,000 725,838 735, 500,000 74,467 43,758 54,926 515 55.644 24,838 94,70 8 5 23,078 37.310 25,779 38,017 26,549 57,358 39,748 682 155,059 ď 172,965 230,385 241,360 263,090 259,579 500,000 444,872 417,467 641,725 652,553 1,000,000 1,500,000 Food and Solid Cement and Minerals Fertilisers Grain and Oils and Ores and Steel and other seed forage mineral derivatives metal scraps metal oth. constr. products fuels products mat.

Gabčíkovo the volumes of transited goods in 2023 classified by NST 2007 (Q1+Q2+Q3+Q4; tonnes)

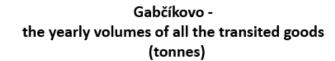
2022 Q1+Q2+Q3+Q4 upstream 2022 Q1+Q2+Q3+Q4 downstream 2023 Q1+Q2+Q3+Q4 upstream 2023 Q1+Q2+Q3+Q4 downstream

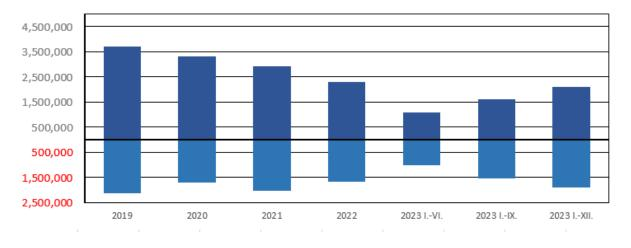
Mohács the volumes of transited goods in 2023 classified by NST 2007 (Q1+Q2+Q3+Q4; tonnes)

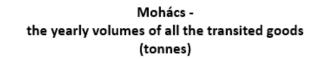


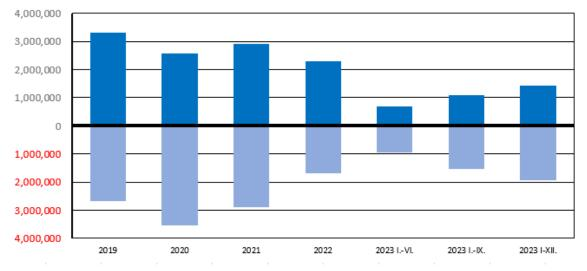
■ 2022 Q1+Q2+Q3+Q4 upstream ■ 2022 Q1+Q2+Q3+Q4 downstream ■ 2023 Q1+Q2+Q3+Q4 upstream ■ 2023 Q1+Q2+Q3+Q4 downstream



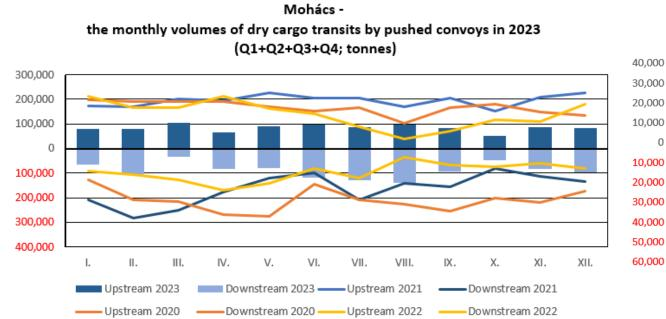




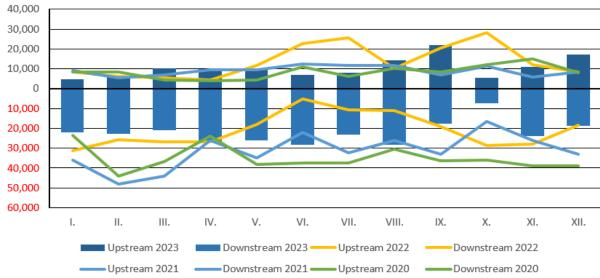






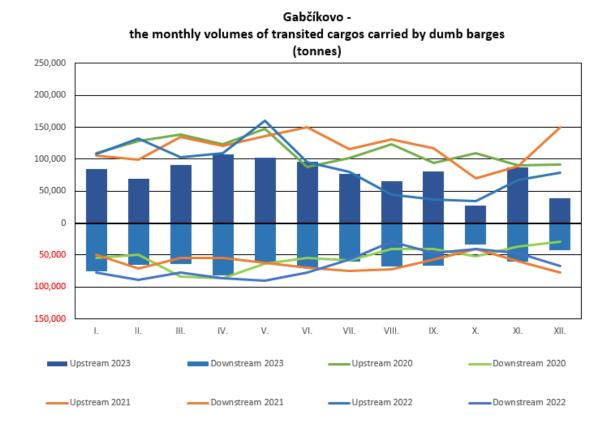


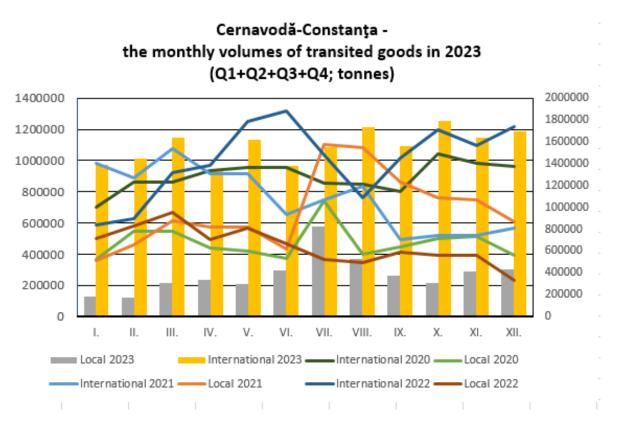
Mohács the monthly volumes of liquid cargo transits by motorized vessels in 2023 (Q1+Q2+Q3+Q4; tonnes)















# Thank you for your attention!

Pjotr Suvorov Chief Engineer

Secretariat of the Danube Commission

pjotr.suvorov@danubecommission.org

H-1068 Budapest Benczúr utca 25

www.danubecommission.org

